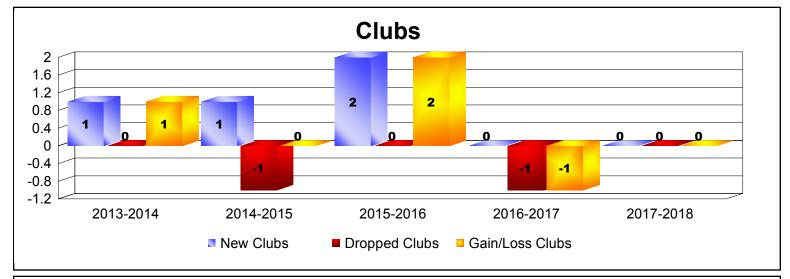
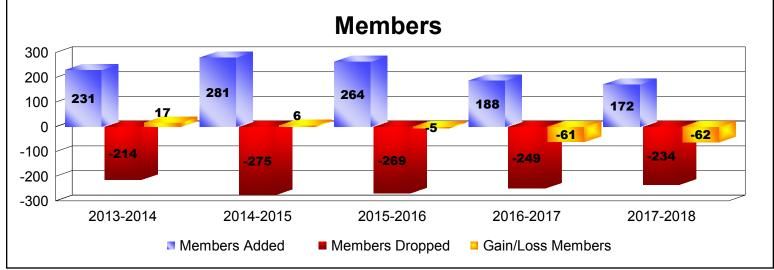
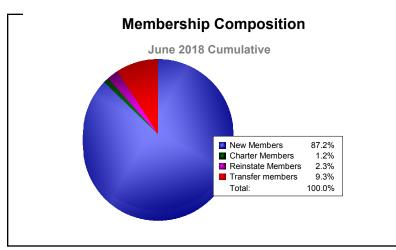
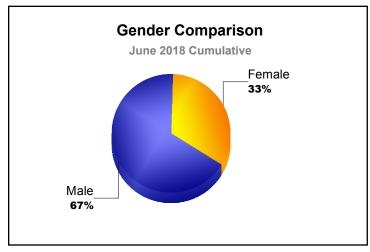
District 201N2 As of June 2018 Cumulative

Year	New Clubs	Dropped Clubs	Gain/ Loss Clubs	New Members	Charter Members	Reinstate Members	Transfer Members	Total Member Added	Total Members Dropped	Gain/ Loss Members
2013-2014	1	0	1	186	23	9	13	231	-214	17
2014-2015	1	-1	0	229	23	4	25	281	-275	6
2015-2016	2	0	2	196	54	2	12	264	-269	-5
2016-2017	0	-1	-1	157	9	1	21	188	-249	-61
2017-2018	0	0	0	150	2	4	16	172	-234	-62
Average	1	0	0	184	22	4	17	227	-248	-21









MBR0065 Page 1 of 1 8/27/2018 9:22:49AM